

SHURFLO HIGH FLOW BILGE PUMP – 2000 GPH MARINE BILGE PUMP – PRODUCT TECHNICAL DATA SHEET

OEM: 358-010-00 AFTERMARKET: 358-010-10



APPLICATION:

12V DC Marine Bilge Water Evacuation

PUMP DESIGN:

Type: Centrifugal Pump
Port: 1-1/8" Barb
Liquid: 130°F [54°C] Max
Dry-Prime: None - Flooded Inlet

Run Drv: No

ELECTRICAL:

Motor: 12V DC Permanent Magnet, Continuous Duty.

Protection: Need external fuse (not supplied)

Leads: 6ft [1.8M] Tinned, 16 AWG Fuse: 15 Amp Recommended

Control: No Control

MATERIALS OF CONSTRUCTION:

Housings: High Strength Nylon Impeller: High Strength Nylon Hardware: Stainless Steel

AGENCY APPROVALS:

Ignition Protection 8846, CE, IMCI Certified

SHIPPING INFORMATION:

Approx. Net Weight: 5.27 Pounds [2.4 Kg] ea.

Carton Qty.:

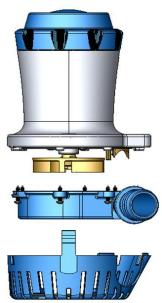
Approx. Carton Weight: 40 Lbs. [18 Kg]

Approx. Carton Size: 22"L X 14"W X 10"H [55cm x 35cm x 25cm]

RELATED DOCUMENTS:

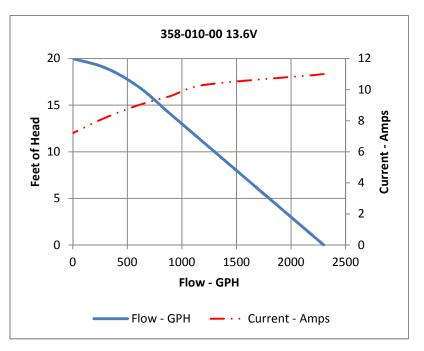
Catalog: MS-030-140
Application Spec Guide: MS-020-005
Installation Manual: 911-742
Aftermarket Warranty: 911-1045

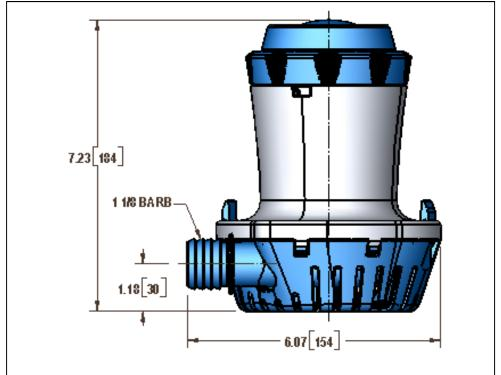
EXPLODED VIEW -No repair kits available



TYPICAL PERFORMANCE

PRESSURE		FLOW		CURRENT
METERS	FT. OF HEAD	GPH	LPH	AMPS
0	0	2300	7191	11.0
3.3	11	1200	4542	10.3
4.2	14	900	3406	9.6
5.1	17	600	2271	9.0
5.8	19	300	1135	8.2
6.0	20	0	0	7.2







WATER PURIFICATION

3545 Harbor Gateway South, Suite 103, Costa Mesa, CA 92626, (800) 854-3218 www.SHURFLO.com

All Pentair trademarks and logos are owned by Pentair, Inc. All other brand or product names are trademarks or registered marks of their respective owners. Because we are continuously improving our products and services, Pentair reserves the right to change specifications without prior notice. Pentair is an equal opportunity employer.