

SHURFLO PRO WASHDOWN KIT™II ULTIMATE 5.0 MARINE WASHDOWN KIT II – PRODUCT TECHNICAL DATA SHEET

OEM: 4358-153-A09 AFTERMARKET: 4358-153-E09



PUMP DESIGN:

Type: 4 Chamber Diaphragm pump

Ports: ½"-14 NPSM-Male Liquid: 130°F [54°C] Max Dry-Prime: 6 feet [1.82 M]

Run Dry: Yes

Inlet Pressure: 30 PSI Max. [2.06 Bar]

ELECTRICAL:

Motor: 12V DC Permanent Magnet, Intermittent Duty.

Protection: Thermal Overload, Automatic Restart

Leads: 14 AWG, 14 ¾" [37 cm] Red +, 15" [38 cm] Black

Fuse: 20 Amp Recommended

Control: Shut-Off 60 PSI [4.1 Bar] ± 2 PSI [0.13 Bar]

Re-start 45 PSI [3.1 Bar] ± 2 PSI [0.13 Bar]

MATERIALS OF CONSTRUCTION:

Housings: Polypro
Valves/Seals: EPDM
Diaphragm: Santoprene
Hardware: Stainless Steel

AGENCY APPROVALS:

Ignition Protection 8846, CE, IMCI Certified

SHIPPING INFORMATION:

Approx. Net Weight: 10 Lbs. [4.67 Kg] ea.

Carton Qty.: 2

Approx. Carton Weight: 23 Lbs. [10.4 Kg]

APPLICATION:

Marine fresh or salt water wash-down installation. This pump may be used for general water transfer.

INCLUDED WITH WASH-DOWN KIT:

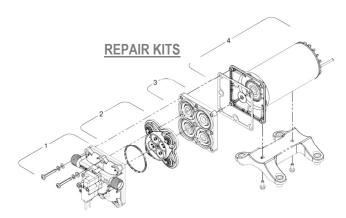
Pump model: 4258-153-A09
Spray Nozzle: 94-010-00
Self-Coil Hose: 7-137-25

Garden hose wing nut fitting: 244-2356 (x-1)

Straight swivel wing nut fitting, 1/2"-14NPT X 3/4" barb: 244-2946 (x-2)
Straight swivel adapter fitting, 1/2" NPT X 3/4" barb: 244-5146 (x-2)

Straight fitting, 1/2" barb X 1/2" NPT (male): 244-5126

Strainer: 253-120-00



Number	Description	Part Number
*1	Upper Assembly	94-804-02
2	Valve Assembly	94-800-01
3	Drive Assembly	94-801-02
4	Motor/Gasket	94-71-004-17
*1,2,3	Pump Head	94-804-03
Not Shown	Check Valve	94-800-03
Not Shown	Spray Nozzle	94-010-00
Not Shown	Strainer	255-315

^{*}With preset switch adjustment

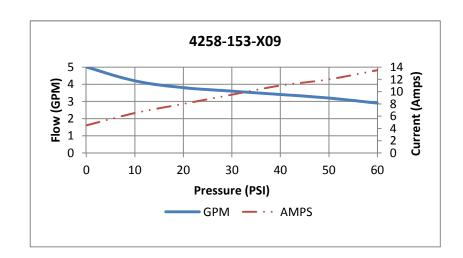
Approx. Carton Size: 24"L X 18"W X 11"H [61cm x 46cm x 28cm]
Retail (individual) box: 17"L X 12"W X 6"H [43cm x 30cm x 15cm]

RELATED DOCUMENTS:

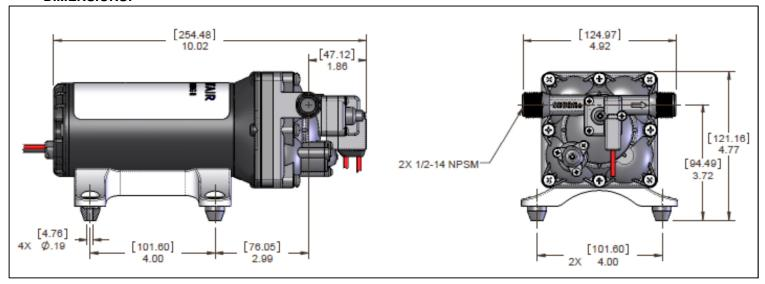
Catalog: MS-030-140
App Guide Sheet: MS-020-005
Installation Manual: 911-1035
Aftermarket Warranty: 911-1045

TYPICAL PERFORMANCE AT 12V

PRESSURE		FLOW		CURRENT
BAR	PSI	GPM	LPM	AMPS
0	0	5.0	18.9	4.5
0.7	10	4.2	15.8	6.5
1.4	20	3.8	14.3	8.0
2.1	30	3.6	13.6	9.5
2.8	40	3.4	12.8	11.0
3.4	50	3.2	12.1	12.0
4.1	60	2.9	10.9	13.5



DIMENSIONS:





FLOW MANAGEMENT SOLUTIONS

3545 Harbor Gateway South, Suite 103, Costa Mesa, CA 92626, (800) 854-3218 www.SHURFLO.com

All Pentair trademarks and logos are owned by Pentair, Inc. All other brand or product names are trademarks or registered marks of their respective owners. Because we are continuously improving our products and services, Pentair reserves the right to change specifications without prior notice. Pentair is an equal opportunity employer.